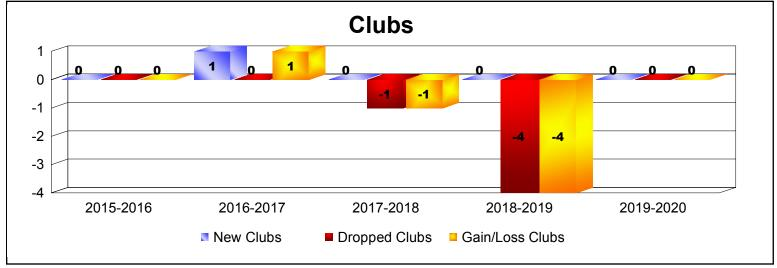
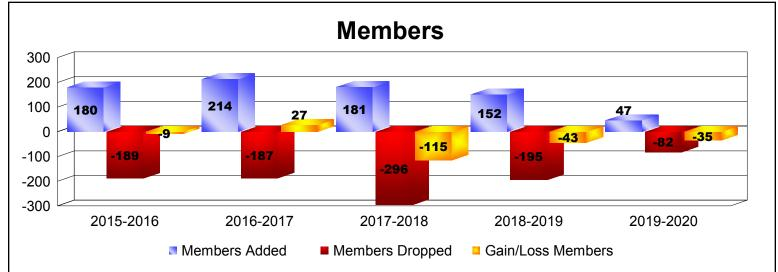
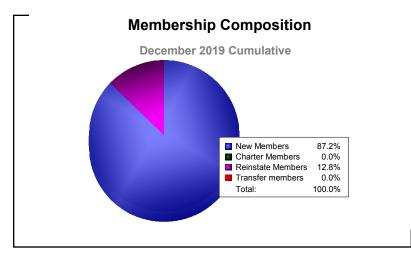
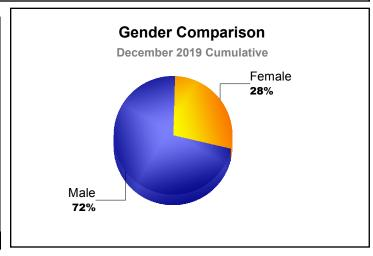
District 13 OH6 As of December 2019 Cumulative

Year	New Clubs	Dropped Clubs	Gain/ Loss Clubs	New Members	Charter Members	Reinstate Members	Transfer Members	Total Member Added	Total Members Dropped	Gain/ Loss Members
2015-2016	0	0	0	164	2	8	6	180	-189	-9
2016-2017	1	0	1	175	22	8	9	214	-187	27
2017-2018	0	-1	-1	148	7	7	19	181	-296	-115
2018-2019	0	-4	-4	128	0	13	11	152	-195	-43
2019-2020	0	0	0	41	0	6	0	47	-82	-35
Average	0	-1	-1	131	6	8	9	155	-190	-35









MBR0065 Page 1 of 1 1/6/2020 4:34:43AM